TARRANT COUNTY PUBLIC HEALTH DATA BRIEF



Overdoses in Tarrant County

Overdose: a type of **poisoning** [see Data Brief] that occurs when the body is overwhelmed by toxic levels of over-the-counter (OTC), prescription, or illegal drugs. Overdoses can be fatal and nonfatal depending on how fast they are recognized and treated. In addition, they can be unintentional and intentional.

An overdose can occur for many reasons: unknowingly consuming a drug; taking the wrong amount of a drug; taking multiple drugs or combining drugs and substances that cause side effects; using drugs for non-medical purposes or to self-harm; taking the wrong drug or someone else's drug.

Sometimes drugs are illegally manufactured with other drugs/ substances (fentanyl or xylazine) and consumers are unaware. These drugs often lead to an unintentional overdose and death, due to these hidden ingredients.

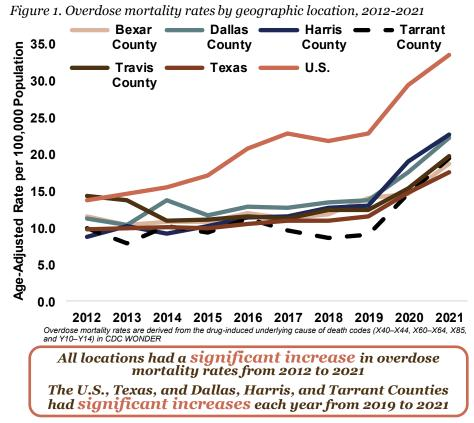


Figure 2. Top 3 drug types* among overdose deaths by geographic location, 2021

| Rank | U.S. | Texas | Bexar County | Dallas County | Harris County | Tarrant County | Travis County |
|------|---------------------|---------------------|---------------------|---------------------|---------------------|---------------------|---------------------|
| | N (%) | N(%) | N (%) | N (%) | N (%) | N (%) | N (%) |
| 1 | Synthetic Narcotics | Psychostimulants | Unspecified Drugs | Psychostimulants | Synthetic Narcotics | Synthetic Narcotics | Synthetic Narcotics |
| | 70,603 (64%) | 1,937 (37%) | 342 (89%) | 225 (38%) | 460 (42%) | 157 (37%) | 119 (43%) |
| 2 | Unspecified Drugs | Synthetic Narcotics | Psychostimulants | Cocaine | Cocaine | Psychostimulants | Psychostimulants |
| | 41,405 (37%) | 1,858 (36%) | 201 (52%) | 192 (32%) | 401 (37%) | 145 (35%) | 108 (39%) |
| 3 | Psychostimulants | Unspecified Drugs | Synthetic Narcotics | Synthetic Narcotics | Psychostimulants | Cocaine | Cocaine |
| | 32,540 (29%) | 1,671 (32%) | 108 (28%) | 189 (32%) | 370 (34%) | 84 (20%) | 79 (29%) |

* Drug types are identified by specific multiple cause of death codes (T codes). Deaths involving multiple drugs are counted in each drug type category ; N = number of times that drug type was included in overdose deaths for that location ; S = N / total number of overdose deaths for that location ; Synthetic Narcotics (T40.4) = other synthetic opioids other than methadone (fentanyl, tramadol, buprenorphine, etc.); Cocaine (T40.5) ; Psychostimulants (T43.6) = those with abuse potential (methamphetamine, MDMA or ecstasy, ADHD medications, etc.) ; Unspecified Drugs (T50.9) = other and unspecified drugs, medicaments, and biological substances

In 2021, there were **420** fatal overdoses among Tarrant County residents and **89%** were unintentional (accidents)

In 2021, Tarrant County had a significantly lower overdose mortality rate than the U.S. and Harris County



Among Tarrant County residents, 143 fentanyl-related deaths[†] occurred in 2021[‡]

That was more than the previous five years combined (134 deaths from 2016-2020)

⁷ 'Fentanyl' is listed in the literal cause of death fields on the death record; [‡] 2021 fentanyl data are provisional and subject to change; All significant differences detected at the 95% confidence level Data sources: American Addiction Centers, Centers for Disease Control and Prevention, Texas Department of State Health Services; Data Brief provided by: Office of Health Informatics

November 2023 Tarrant County Public Health

TCPH DATA BRIEF

Page 2 of 2

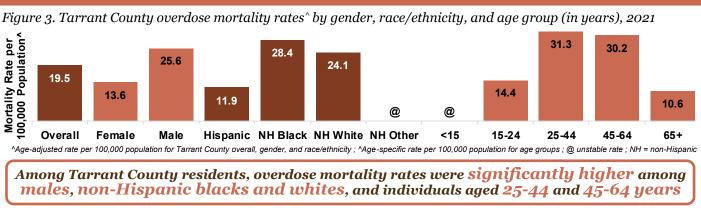
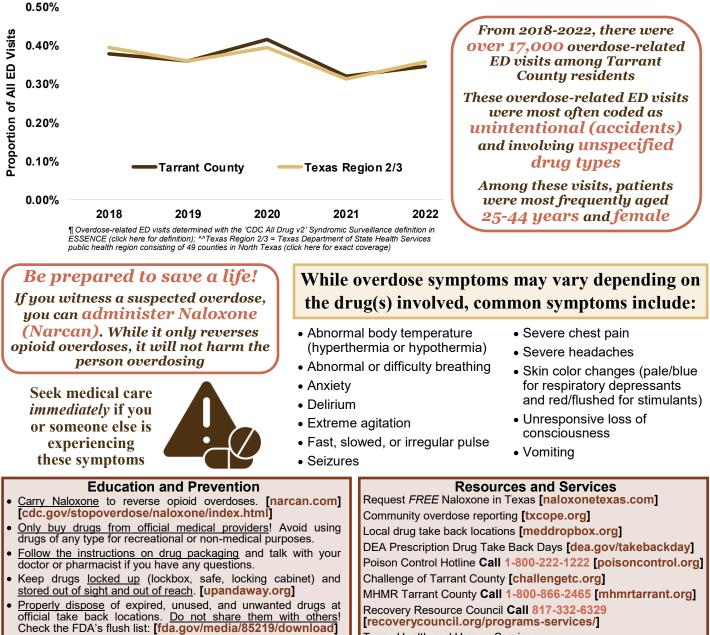


Figure 4. Overdose-related emergency department (ED) visits[¶], Tarrant County and Texas Region 2/3^{^,}, 2018-2022



 People struggling with distress are at greater risk for drug use so it is important to <u>seek emotional support if needed</u>. Healthy lifestyle behaviors (physical activity, proper nutrition, and meditation) can reduce stress and improve mental health.

Texas Health and Human Services [txopioidresponse.org] [onepillkillstx.com] [hhs.texas.gov/services/mental-health-substance-use] National Substance Abuse Helpline Call 1-800-662-4357

All significant differences detected at the 95% confidence level; Data sources: American Addiction Centers, Centers for Disease Control and Prevention, Syndromic Surveillance data from 100+ North Texas hospitals via the Electronic Surveillance System for the Early Notification of Community based Epidemics (ESSENCE) Data Brief provided by: Office of Health Informatics

November 2023 Tarrant County Public Health